

AE - 9005 KNITTING | FREE PATTERN



- WWW.AFRICANEXPRESSIONS.CO.ZA -



AE - 9005 LADIES PULLOVER

ORIGINAL GARMENT: 91 - 97cm.

To Fit Bust	81 - 86cm	91 - 97cm	102 - 107cm	112 - 117cm
Measurement all Round	90cm	100cm	110cm	120cm
Length from Top of Shoulder	68cm	68cm	68cm	69cm
Sleeve Seam	45cm	45cm	46cm	47cm

MATERIALS:

6(6,6,7,7) Hanks **EXPRESS YOURSELF** ENCHANTED 100g Colour - Ecru

4mm Knitting needles 3.25mm Circular knitting needle 2 Stitch holders Cable needle

TENSION:

22sts x 30rows = 10cm over stocking stitch using 4mm knitting needles.

ABBREVIATIONS:

alt - alternate beg - begin(ning) CN - cable needle cont - continue dec - decrease inc - increase k - knit k2tog - knit 2 stitches together n(s) - needle(s) p - purl patt - pattern R(W)SF - right (wrong) side facing sl - slip PM - place marker

STITCHES USED:

STOCKING STITCH (ST ST): 1st Row: (RS), k. 2nd Row: (WS), p. Rep these 2 rows.

REVERSE STOCKING STITCH (REV ST ST):

1st **Row:** (RS), p. **2**nd **Row:** (WS), k. Rep these 2 rows

TRINITY STITCH (MULTIPLE OF 4 +1):

1st Row: *(K1,p1,k1) all in one st. P3tog. Rep from * to end 2nd Row: P. 3rd Row: *P3tog, (k1,p1,k1) all in one st. Rep from * to end 4th Row: P. These 4 rows set patt.

CHAIN CABLE (MULTIPLE OF 4 STS):

C4F (sl next 2sts on CN and leave at front, p2 then k sts from CN) C4B (sl next 2sts on CN and leave at back, k2 then p 2sts from CN). 2nd, 4th & 6th Rows: K2, p4, k2.

3rd **& 5th Rows:** P2, k4, p2.

7th Row: C4B (sl next 2sts on CN leave at

back, k2 then psts from CN, C4F, sl 2sts on CN leave at front, p2 then k sts from CN. **8th, 10th 12th Rows:** P2, k4, p2. **9th & 11th Rows:** K2, p4, k2. These 12 rows set the patt.

PATTERN:

With 4mm ns cast on 120(128,140,150)sts and work 4 rows in st st, 6 rows rev st st and 6 rows st st.

Starting with a k row cont in st st until work measures 15cm from cast on edge, ending with a p row.

Dec 1 st at each end of next and every 8th row 9 times 102(110,122,132)sts. Work straight until back measures 48(48,46,46)cm from cast on edge ending with a p row.

SHAPE ARMHOLES:

Cast off 7(8,9,10)sts at the beg of next 2 rows 88(94,104,112)sts. Dec 1 st at each end of next and every alt row until 76(78,86,92)sts. Work straight until armhole measures 20(20,22,23)cm ending with a p row.

SHAPE SHOULDERS:

Cast off 10(10,11,12)sts at the beg of next 2 rows, then 10(10,12,13)sts at the beg of next 2 rows. Leave rem 36(38,40,42)sts on a stitch holder.

FRONT: POCKET LINING (2):

With 4mm ns cast on 34(38,44,49)sts and work 30 rows in st st ending with a k row. Leave sts on a stitch holder. With 4mm ns cast on 120(128,140,150)sts. 1st Row: (RS), k34(38,44,49)sts, p1, k8, p1, PM, p32, PM, p1, k8, p1, k34(38,44,49)sts. 2nd Row: P34(38,44,49)sts, k1, p8, k1, SLPM, work 1st row of **trinity patt** across 32sts, SLPM, k1,p8, k1, p to end. 3rd Row: Rep 1st row. 4th Row: Rep 2nd row, but work 3rd row of trinity patt across 32sts. 5th Row: P34(38,44,49)sts, p1, 8sts as 1st row of chain cable, p1, 32sts trinity patt, p1, 8sts chain cable, p1, p to end. 6th Row: K34(38,44,49)sts, k3, p4, k3, 32sts trinity patt k3, p4, k3, k to end. 7th Row: P34(38,44,49)sts, p3, k4, p3, 32sts trinity patt, p3, k4, p3, p to end. 8th & 10th rows: Rep 6th row. 9th Row: Rep 7th row. **11th row:** K34(38,44,49)sts, p1, 8sts as 7th row of chain cable, p1, trinity between markers, p1, 8sts as 7th row of **chain cable**, p1, k to

end.

12th Row: P34(38,44,49)sts, k1, p2, k4, p2, k1, 32sts trinity, k1, p2, k4, p2, k1, p to end 13th Row: K34(38,44,49)sts, p1, k2, p4, k2, p1, 32sts trinity, p1, k2, p4, k2, p1, k to end. 14th & 16th Row: Rep 12th Row. 15th Row: Rep 13th Row.

Rep from 5^{th} - 16^{th} row twice then from 5^{th} - 10^{th} row once.

PLACE POCKET LINING:

With RSF cast off 34(38,44,49)sts, work centre panel, cast off last 34(38,44,49)sts. Break off yarn.

Next row: (WS), p across sts from pocket lining, work across sts from centre panel and p across 2nd pocket lining. The pocket linings are part of garment front. Keeping cont of patt as set work until front measures 15cm from cast on edge end p row. Dec st at each end of next and every 8th row until 102(110,122,132)sts. Work straight until front matches back to armhole end with p row.

Shape armhole as given for back 76(78,86,92)sts and cont straight until front measures 7(7,8,8)cm less than back to shoulder line end p row.

SHAPE NECK:

Patt 22(23,27,30)sts turn and leave rem sts on a stitch holder, turn. Dec 1 st at neck edge in every row until 20(20,23,25)sts rem. Work straight until front matches back to shoulder line, ending with a p row.

SHAPE SHOULDERS:

Cast off 10(10,11,12,13)sts k to end. Purl 1 row then cast off rem sts. With RSF join yarn to rem sts, cast of 32sts and complete to match first side.

SLEEVES:

With 4mm ns cast on 56(58,60,60)sts and work 2 rows in st st, 4 rows rev st st, 4 rows st st and 4 rows rev st st. Starting with a k row, cont in st st inc 1 st at each end of $8^{th}(8^{th},6^{th},6^{th})$ row, then in every foll $10^{th}(10^{th},8^{th},8^{th})$ row until 72(74,80,82)sts. Cont straight until sleeve measures 43(44,45,45)cm from cast on edge, end with a p row.

SHAPE TOP:

Cast off 3(4,4,5)sts at the beg of next 2 rows Dec 1 st at each end of next and every alt row until 44(40,44,38)sts. Dec 1 st at each



end of next and every row until 12(12,12,14) sts rem. Cast off.


TO MAKE UP & COLLAR:

Join shoulder seams. With RSF and using CN, starting at the left shoulder seam, pick up and k50(52,56,58)sts across front neck edge and 40(40,42,42)sts across back neck 90(92,98,100)sts.

*K 4 rnds, p 4 rnds *rep from * to * once more.

Sew inside pocket lining. Set in sleeve. Sew side and sleeve seams.

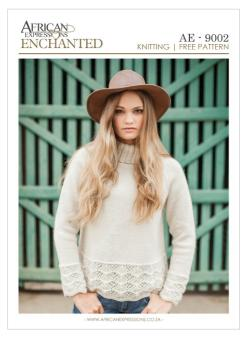
Block garment to measurements, cover with a damp cloth and allow to dry.



AE - 9005 LADIES PULLOVER

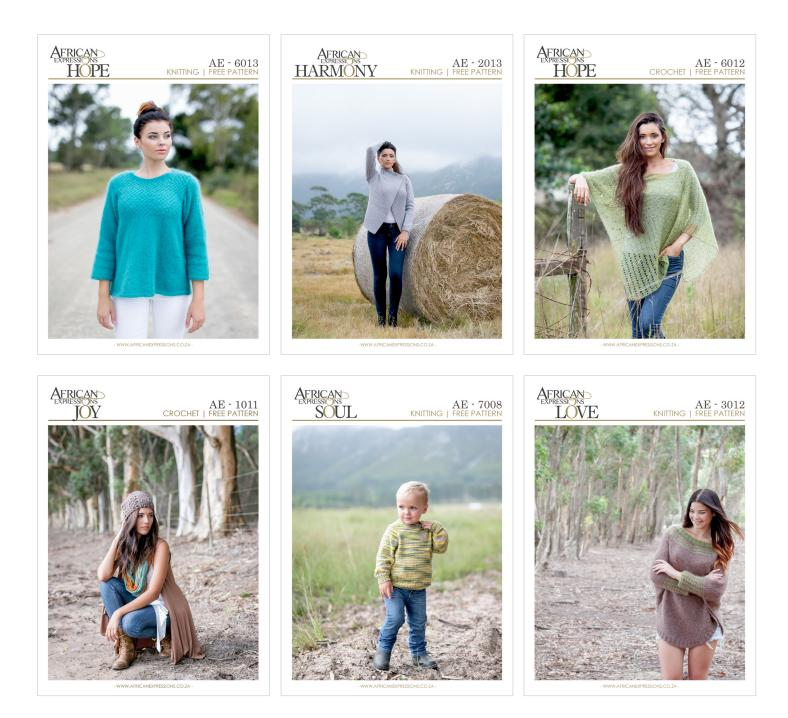
OTHER AVAILABLE ENCHANTED PATTERNS: FREE to download from our website.







PATTERNS FREE TO DOWNLOAD



- WWW.AFRICANEXPRESSIONS.CO.ZA -

This leaflet is sold on condition that it is used for non-commercial purposes only, and may not be reproduced or copied either by photocopying or in any other way. Unless yarn specified is used, African Expressions cannot accept the responsibility for the finished work. Owing to printing restrictions the colour reproduction is matched as closely to the yarn as possible. All rights are expressly reserved by African Expressions. Pattern Writer: Natalie Valentin | Stylist: Michelle Pyper | Location: Slipperfields, Port Elizabeth | Makeup: Marike de Groot Photography: Cherie Theron & Liza de Beer | Model: Imke de Lange, Sophisticate Models PE